<1> SAFETY CHARACTERISTICS	0
<2> SIGNIFICANT CHARACTERISTICS	0
<CI> CUSTOMER INTERFACE	6

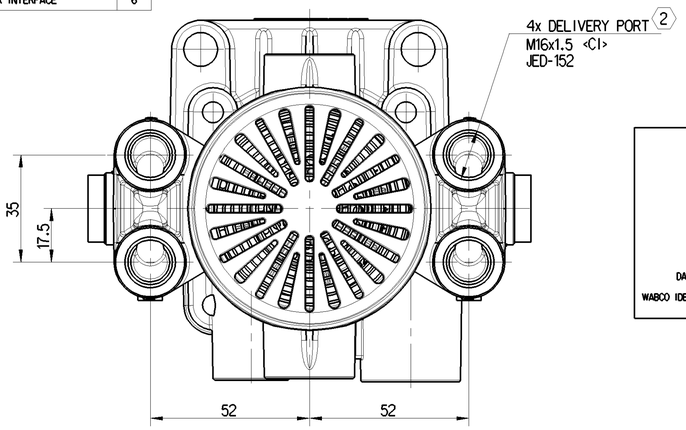

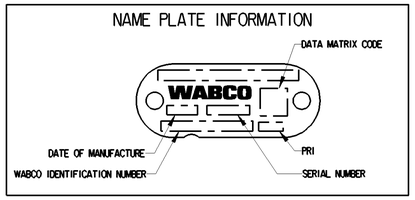

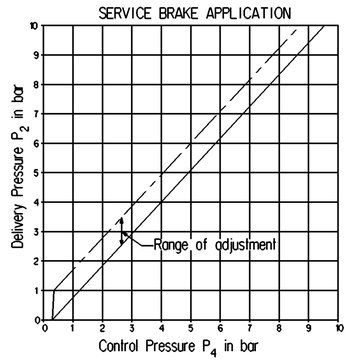

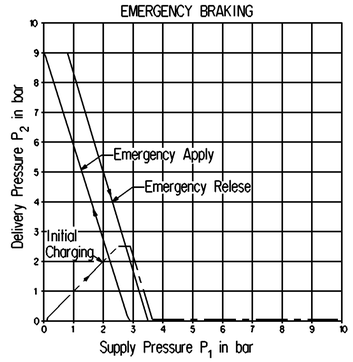

	WORKING MEDIUM	AIR
	THERMAL RANGE OF APPLICATION	-40° TO +65°C
	SHORT TERM RESISTANCE TO HEAT	MAX. 1h AT 110°C
	NOMINAL WORKING PRESSURE	9 bar
	MAXIMUM WORKING PRESSURE	10 bar
	PREDOMINANCE ADJUSTMENT RANGE PRESSURE	0 TO 0.7 bar
	FILLING CRACK-OFF	0.5 bar MAX.
	RELAY RATIO	>1
	CRACK-OFF PRESSURE (WITHOUT PREDOM)	0.3 bar MAX. (+65°C TO -20°C) 0.35 bar MAX. (-20°C TO -40°C)
	INSTALLATION POSITION	VERTICAL ±60° ALLOWED
PORT DESIGNATION	1	SUPPLY PORT
	1-2	RESERVOIR PORT
	2 (4x)	DELIVERY PORT
	4	CONTROL PORT
	TIGHTENING TORQUE FOR MOUNTING BOLTS	45±2 Nm

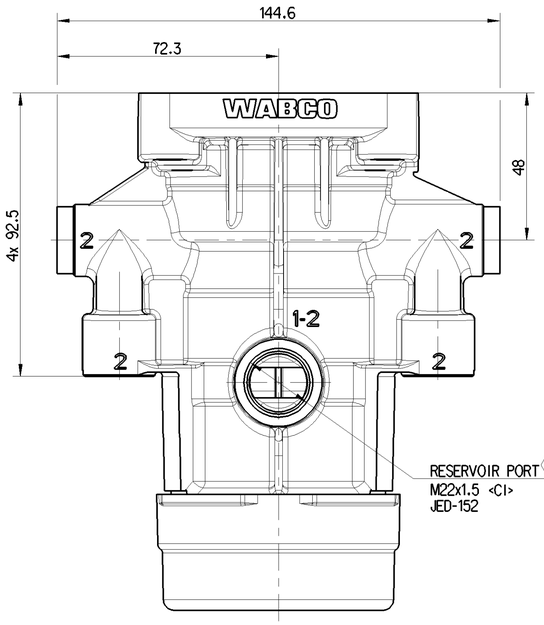

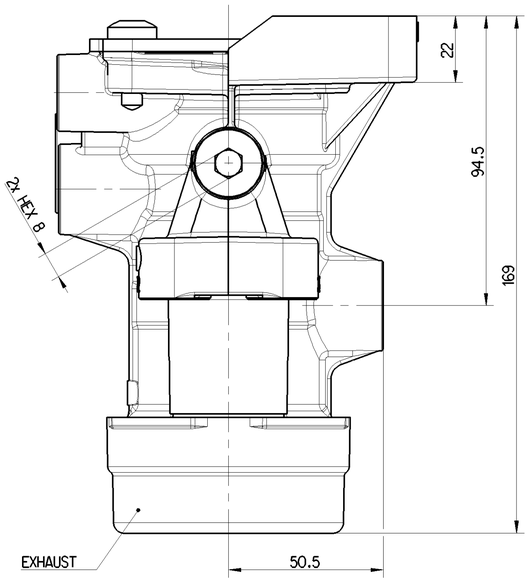

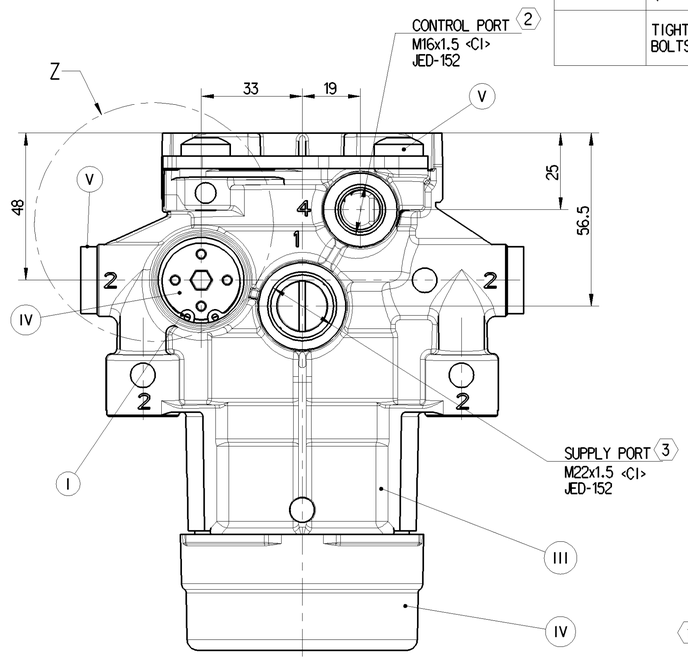

CONDITION	FROM	TO	NOMINAL DIAMETER
FILLING	PORT 1	PORT 1-2	≥10 mm
BRAKING	PORT 1-2	PORT 2	≥11.5 mm
EXHAUSTING	PORT 2	PORT 3	≥10.6 mm

PART CODE	MATERIAL	SURFACE PROTECTION
V	STEEL	ZINC NICKEL PLATED
IV	PLASTIC	NO TREATMENT
III	ALUMINIUM ALLOY	CHROMATED
II	STEEL	POWDER COATED
I	STEEL	ZINC PLATED

NOTE:

1 PREDOMINANCE ADJUSTMENT

RECOMMENDED TORQUE FOR FITTINGS:

2 THREAD-M16x1.5, TIGHTENING TORQUE: 30 TO 35 Nm

3 THREAD-M22x1.5, TIGHTENING TORQUE: 34 TO 40 Nm

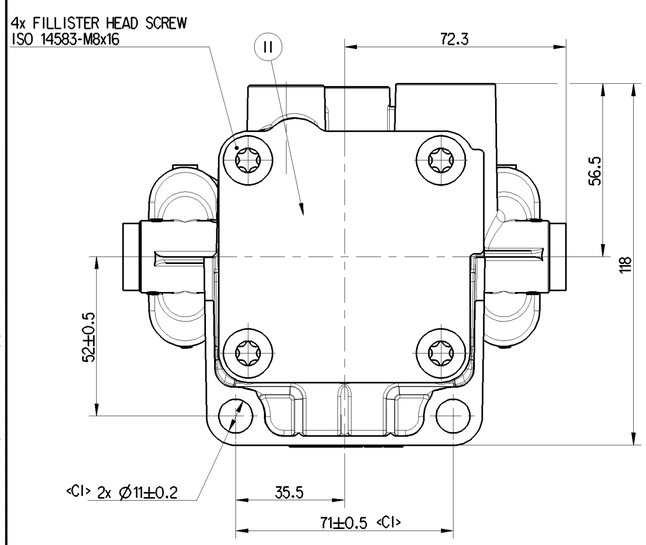

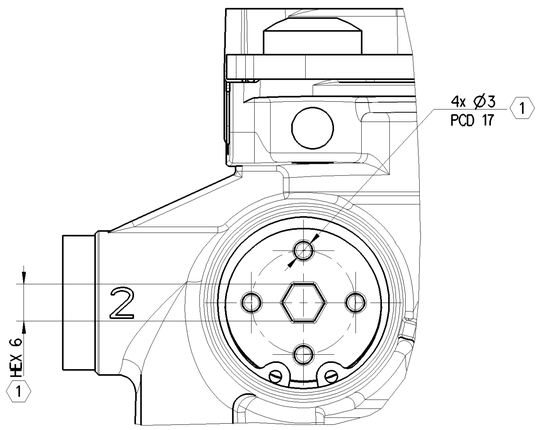

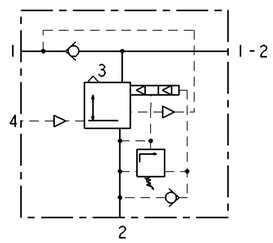

SYMBOL

General Specification: JED-334-1 , Size ISO 14405 LP					
Further Technical Data: 971 002 049 0					
Doc. Code: 035		Sheet: 1 To 56			
General Tolerances JED-261					
		Range of Nominal Dimensions (± mm)			
Class 1)	≤ 50	> 50 ≤ 180	> 180 ≤ 400	> 400	
Fine		0.5	1.0	1.5	2.0	
Medium	X	1.0	2.0	3.0	4.0	±3°
Coarse		2.0	3.5	5.0	6.5	
Tapped Holes acc.						
1) Tolerance Class Applied Crossmarked						

Copyright WABCO®

Date	Drawn	Signature
2021-05-31	M S	
	Checked	
2021-07-29	Szyszka	
	Expert	
	Ponmurugaraj C	

WABCO

RELAY EMERGENCY VALVE
4 PORT
BASIC VARIANT

Mass	Scale	Material No.	Date of first issue: 2019-08-20		
1.321 KG	1:1 2:1	971 002 040 0	Doc.Code	Language	Sheet
Size	CAD System		005	EN	1/1
A 1	CREO				

ECN-No.	Revision	Techn. Resp.	Replacement for
507805	- A	5250	-

Tutte Comunicazioni Tutti Tutti Tutti